

Course evaluation - ETIKBTH

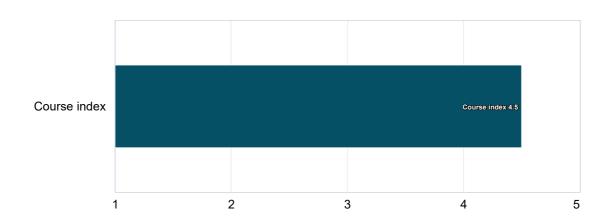
Respondents: 11 Answer Count: 8 Answer Frequency: 72,73 %

Feedback from course co-ordinator

The course evaluation demonstrates that the course components (seminars, break-out discussions, assignment, student presentations) and the course pace (intensive) are well received and appreciated. The students mention benefitting from the topics included in the course. In the next edition of the course, onsite presence will be considered. However, the main reason for having "all remote" mode was to accommodate the equal ground for all students, including remote ones.

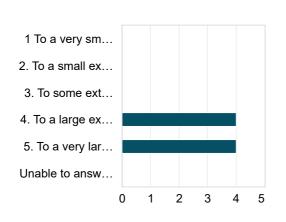
Course index

(Scale 1-5)



Content

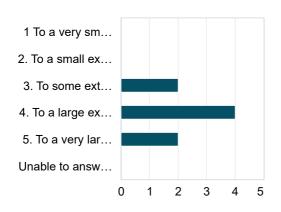
The course content has been valuable and supportive for my PhD studies.



	Number of responses	Distribution (%)
1 To a very small extent	0	0,0%
To a small extent	0	0,0%
3. To some extent	0	0,0%
 To a large extent 	4	50,0%
To a very large extent	4	50,0%
Unable to answer	0	0,0%
Total	8	100,0%

 Mean	Standard Deviation	Median
4,5	0,5	4,5

During the course, I have developed valuable expertise/skills.



	Number of	
	responses	Distribution (%)
1 To a very small extent	0	0,0%
To a small extent	0	0,0%
To some extent	2	25,0%
 To a large extent 	4	50,0%
To a very large extent	2	25,0%
Unable to		
answer	0	0,0%
Total	8	100,0%

	Mean	Standard Deviation	Median
·	4.0	0.8	4.0

The structure and design of the course have been valuable and supportive for my PhD studies.



	Number of responses	Distribution (%)
1 To a very small extent	0	0,0%
To a small extent	0	0,0%
To some extent	1	12,5%
 To a large extent 	4	50,0%
To a very large extent	3	37,5%
Unable to		
answer	0	0,0%
Total	8	100,0%

 Mean	Standard Deviation	Median
4,3	0,7	4,0

From my perspective the workload was reasonable in relation to the number of credits.

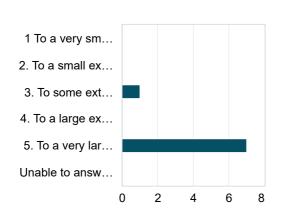


	Number of responses	Distribution (%)
1 To a very small extent	0	0,0%
To a small extent	0	0,0%
To some extent	1	12,5%
 To a large extent 	1	12,5%
To a very large extent	6	75,0%
Unable to answer	0	0,0%
Total	8	100,0%

 Mean	Standard Deviation	Median
4,6	0,7	5,0

Seminars and teaching support

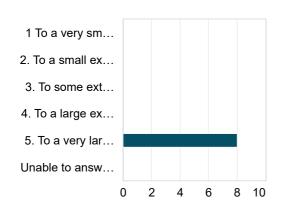
The seminars and teaching support have been supportive for me to reach the course objectives in the course.



	Number of responses	Distribution (%)
1 To a very small extent	0	0,0%
To a small extent	0	0,0%
To some extent	1	12,5%
To a large extent	0	0,0%
To a very large extent	7	87,5%
Unable to answer	0	0,0%
Total	8	100,0%

 Mean	Standard Deviation	Median
4.8	0.7	5.0

I have received relevant feedback during the course.

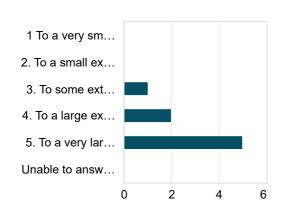


	Number of responses	Distribution (%)
1 To a very small extent	0	0,0%
To a small extent	0	0,0%
3. To some extent	0	0,0%
 To a large extent 	0	0,0%
To a very large extent	8	100,0%
Unable to answer	0	0,0%
Total	8	100,0%

 Mean	Standard Deviation	Median
5.0	0.0	5.0

Examination

The examination has given me the possibility to demonstrate that I have reached the course objectives.

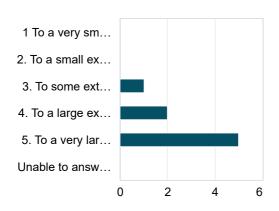


	Number of responses	Distribution (%)
1 To a very small extent	0	0,0%
To a small extent	0	0,0%
3. To some extent	1	12,5%
 To a large extent 	2	25,0%
To a very large extent	5	62,5%
Unable to answer	0	0,0%
Total	8	100,0%

 Mean	Standard Deviation	Median
4,5	0,8	5,0

Participation

I have participated in the activities and discussions that have been offered in the course, and I have taken responsibility for my learning.

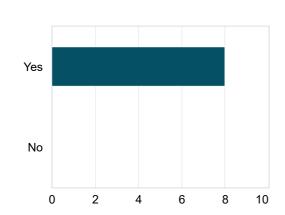


	Number of	
	responses	Distribution (%)
1 To a very		
small extent	0	0,0%
2. To a small		
extent	0	0,0%
3. To some		
extent	1	12,5%
4. To a large		
extent	2	25,0%
To a very		
large extent	5	62,5%
Unable to		
answer	0	0,0%
Total	8	100,0%

 Mean	Standard Deviation	Median
4.5	0.8	5.0

Development

Would you recommend this course to others enrolled in doctoral education?



Total	8	100,0%
No	0	0,0%
Yes	8	100,0%
	responses	Distribution (%)
	Number of	

 Mean	Standard Deviation
1.0	0.0

Do you have any wishes for future PhD courses in any area that could be given for PhD students at BTH?

Do you have any wishes for future PhD courses in any area that could be given for PhD students at BTH?

I would like to see a course related to data visualisation in academic papers. I think this is an important skill that is often overlooked.

Courses related to AI tools supporting research (for example chatgpt). 10 years from now I believe generative ai will play a significant part in assisting/enhancing modern research and it would be valuable to learn how to use it properly and be prepared for this shift.